

Coding
Embroidery
Map

Make a Future Textile culture...

abstract	р3
acknowledgements	p4
introduction	p5
bill of materials/tools	p6
development of process	p7
resultsgallery	p8
gallery	p9
improvements	p10

Contents

abstract

Coding Embroidery Map —

A map that records embroidery designs reflecting the traditions and unique characteristics of the regions encountered during travels, along with the stories of their makers.

Embroidery uses a needle and thread to stitch various scenes, people's emotions, and memories into fabric, preserving them like a record.

I created original embroidery designs inspired by each place, and made a one-of-a-kind map incorporating elements of my own Fabricademy journey.







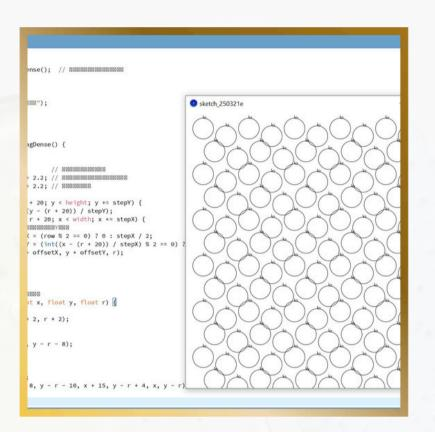
acknowledgements

Falab Barcelona Fabricademy mates

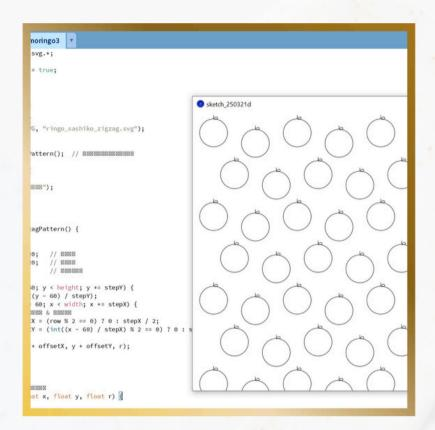
Gratitude to everyone who supported me during my Fabricademy journey.



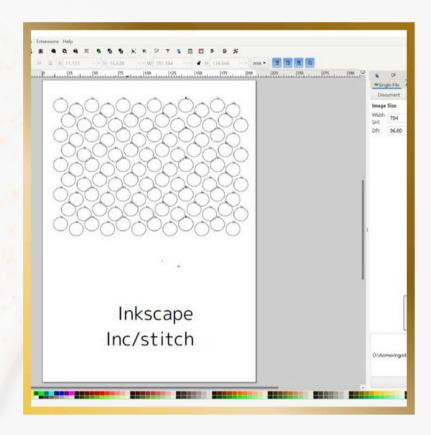
Traveling & Interviews



Programming Processing



Make designs
Chat GPT & Processing



Convert the data Inkscape/Incstitch


introduction












bill of
materials/
tools



Frame making
Laser cutter



Frame cleaning
By hands




Machine emberoidery
Embroidery machine




Combining
By hands

development of process

I created embroidery designs for 7 prefectures from the north out of all 47 prefectures of Japan.





results





Gallery

Make the frame design even more beautiful!

Make it react and light up!

improvements

Through the presentation,
I received many interesting ideas!

Access the story through a QR code.






In the future, make a world map!



QR code which connects each of story and map

Notion





YUKI from entres

Through textiles and fabric designs from around the world, I will pursue cultural exchange, creative work, and explore the connection between tradition and the future.

Fablab Hamamatsu, Japan

yukiblanca1014@gmail.com

☐ instagram@yuki_degimishin



